



Why Optum Cares About Liver Distribution
Dr. Jon Friedman
Chief Medical Officer, Complex Medical Conditions

# **UnitedHealth Group Health Benefits and Health Services**

Publicly Traded Registrant (NYSE)

### UnitedHealthcare

Health care coverage and benefits businesses, unified under a master brand

- Community and State (AmeriChoice)
- Employer and Individual (UnitedHealthcare)
- Medicare and Retirement (Ovations)
- Military and Veteran's Services







Helping people live healthier lives

### **Optum**

Information and technology-enabled health services platform, encompassing:

- OptumHealth
- OptumInsight (Ingenix)
- OptumRx (Prescription Solutions)







Helping to make the health care system work better for everyone

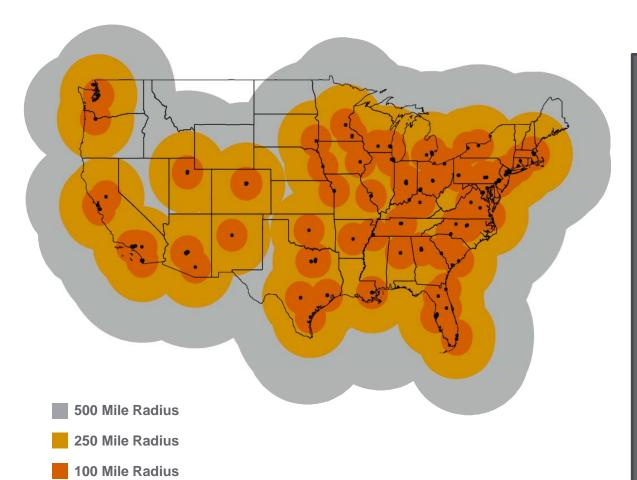


# Why Should Optum Care about Liver Distribution?

- Transplant is an Essential Health Benefit under the Affordable Care Act.
  - We manage the Network, and are benefit administrators.
  - We believe in our COE model to recommend Liver Transplantation to those who truly need it
- Dying on the waitlist is not a good thing.
  - 1 Yr. Known Died or Removed as Unstable: 19% Nationally (SRTR 2014)
- Geography can be a barrier to many.
  - Location, Location: If you don't live in Tennessee... Dual Listing:
    - "The Plan will only cover costs associated with the transplant surgical procedure (includes donor surgical procedure and services) and post-transplant services at the Facility where the transplant is performed. The Member will be responsible for <u>any</u> <u>duplicated diagnostic costs</u> for a transplant evaluation incurred at the second Facility."
- We do not write the rules, but support those who do.
  - Our Mission: Optum is a health services business dedicated to making the health system work better for everyone.



# Optum's Transplant Network is Designed for Access and Choice



#### Access:

- 81.4% of the US
   Population lives within 100
   miles of an Optum facility
- 97.8% of the US
   Population lives within 250
   miles of an Optum facility
- 99.3% of the US
   Population lives within 500
   miles of an Optum facility

#### **Choice:**

- 148 facilities
- 801 programs



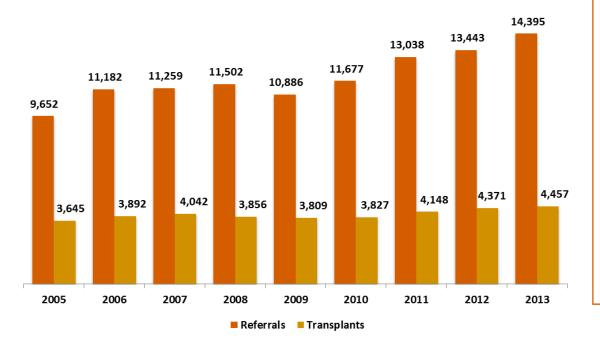


Source: Based on Optum's COE and TAP network as of 11/13/13 and the 2010 US Census Population. For a complete listing of the Optum's COE network, please visit www.myoptumhealthcomplexmedical.com

## Optum's Transplant Scale

- Optum continues to increase volume year over year
  - Nearly \$3.6B transplant claims processed annually

### **Optum Annual Referrals and Transplants**



### **National Scale**

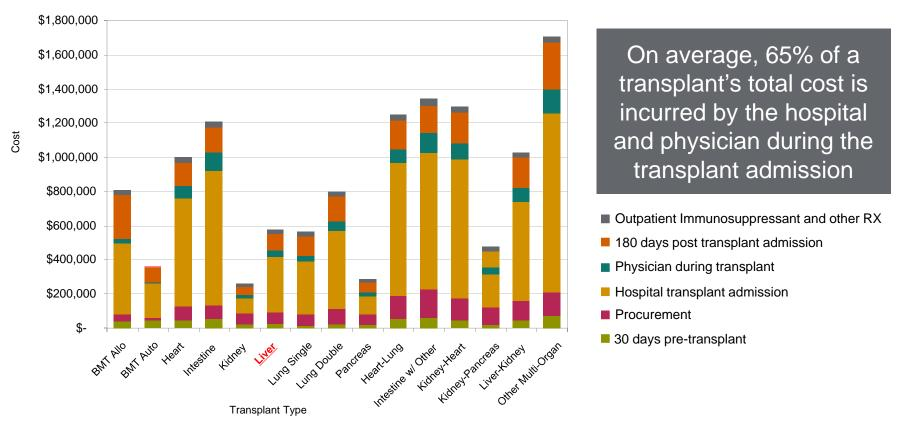
- 50+ Million members with access
- 8,955 total payer groups
- 14,300+ transplant referrals per year
- 4,400+ transplants per year
- 148 Centers of Excellence
- 801 Centers of Excellence programs



# **Transplant Costs are Significant**

U.S. average billed charges for 180 days post transplant is \$471,857

#### Estimated 2011 U.S. Average First Year Billed Charges Per Transplant





Source: Milliman 2011 estimated U.S. average billed charges related to 30 days prior and 180 days after transplant for the commercial population under age 65

# **Transplant Types and Incidences are Unique**

• A 100,000 life group can expect \$7.4M in billed transplant charges per year

| Organ Type                   | Incidence   |
|------------------------------|-------------|
| Bone Marrow                  | 6.46        |
| Kidney                       | 5.30        |
| Liver                        | 1.98        |
| Heart                        | .68         |
| Lung (Single and Double)     | .50         |
| Pancreas                     | .11         |
| Multi-Organ/Other            | .57         |
| Total Transplants            | 15.6        |
| Wt Avg Billed Per Transplant | \$ 471,857  |
| Total Exposure/100k Lives    | \$7,360,969 |

| Milliman Weighted Average<br>Estimated Billed Charges Per Transplant |                          |            |           |  |
|--|--------------------------|------------|-----------|--|
| Year   | Weighted<br>Average Cost | % Increase | Incidence |  |
| 2002   | \$250,178                |            | 16.2      |  |
| 2005   | \$297,736                | 19.0%      | 15.8      |  |
| 2006   | \$330,710                | 11.1%      | 16.1      |  |
| 2007   | \$380,760                | 15.1%      | 15.8      |  |
| 2008   | \$426,624                | 12.0%      | 16.4      |  |
| 2011   | \$471,857                | 10.6%      | 15.6      |  |
| Total Percentage Increase 2002-2011                                  |                          |            | 89.0%     |  |
| Avg. Annual Percentage Increase 2002-2011                            |                          |            | 10.0%     |  |

Billed transplant charges have almost <u>doubled</u> in the last decade





# Thank you

Jon R. Friedman, MD jon.friedman@optum.com

Optum | Optimizing Health and Well-Being | optum.com © 2014 Optum. All Rights Reserved